

eLearning Nexus Summer Holiday Homework

Class: 2

Dear Students,

Summer vacation is probably the best time of the year for you all as it's time for ice cream, swimming, laughter, and fabulous memories. It's time to have a good time with your family, bonding with cousins, getting pampered to no end.

School is fun too, with learning happening always, summer vacations can also be a time for learning with lots of activities around.

We hope that your summer is filled with reading, writing, and most of all...fun.

Theme - 'FAMILY'



Subject- English

1. Family Members Activity:

- a. Write down the names of all your family members. In front of each member, write down whether their name starts with a VOWEL or a CONSONANT.
- b. Write two sentences about each family member.
- c. Draw an amazing, colourful picture about what you did during your summer holidays with your family.



2. The Neuter Noun Tree:

Draw a picture of a big tree and colour it. Paste pictures of objects which are neuter nouns all over the tree. (Remember: A neuter noun is a non-living thing).

Subject-<u>Hindi</u>

- 1. सुलेख-माला पृष्ठ 1 से 10 तक का सुलेख लिखिए।
- 2. दिए गए चित्र की सहायता से अपने परिवार का एक प्रारूप(MODEL) अपशिष्ट पदार्थों (WASTE MATERIAL) की सहायता से तैयार कीजिए तथा प्रत्येक सदस्य की रुचियों के विषय में दो-दो वाक्य लिखिए।




Subject-Math

Activity 1:

Measure the height (in meters), weight (in kgs), and age (in years) of your family members. Arrange the data in increasing order of their ages (in years) and write down in a scrapbook.

Activity 2:

Make small cotton/paper balls and solve addition and subtraction sums by putting the balls at the Ones, Tens and Hundreds place (3 sums each). Click and share the pictures of the activity. Samples are shared below for your help.



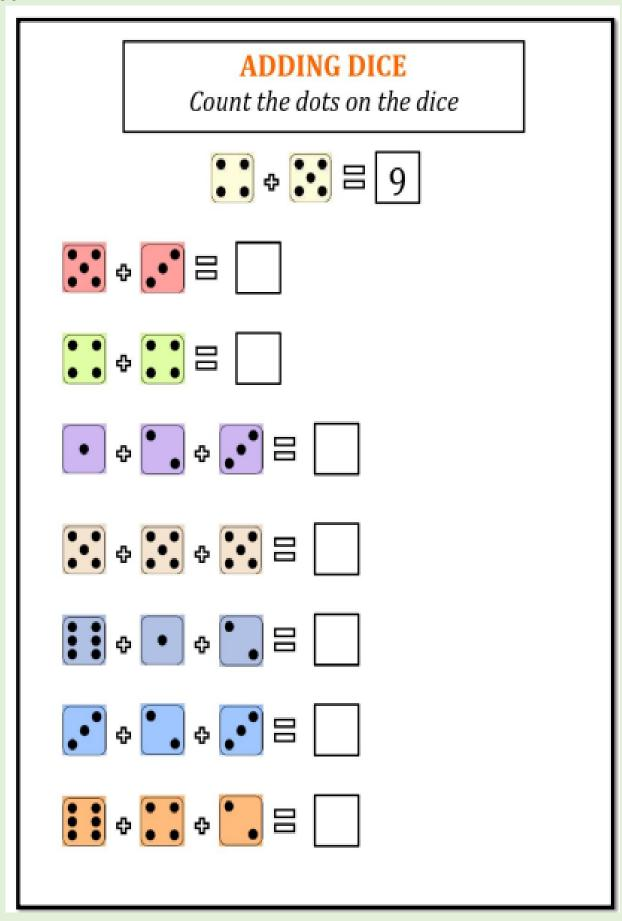



Activity 3:

Paste the wrapper of any 5 food items in your scrapbook and add their prices to find out the total amount and write the amount in words.

Activity 4:

Take the printout of the below-given activity and paste them into your scrapbook.





Subject-<u>EVS</u>

Topic: MY FAMILY



- 1.Design your scrapbook using eco-friendly material. Write your name and paste your picture on the cover.
- 2. Make cutouts of your favorite food and paste them on the scrapbook.
- 3. Make family figures by doing thumb printing on the scrapbook. Or

Make finger puppets to show the family.

- 4. Write down five lines about your family.
- 5. Click on the below-given link and learn the rhyme.

Link - My Family | English Rhymes | Children Rhymes | Kids Rhymes | Baby
Songs | Lullaby | Children Songs